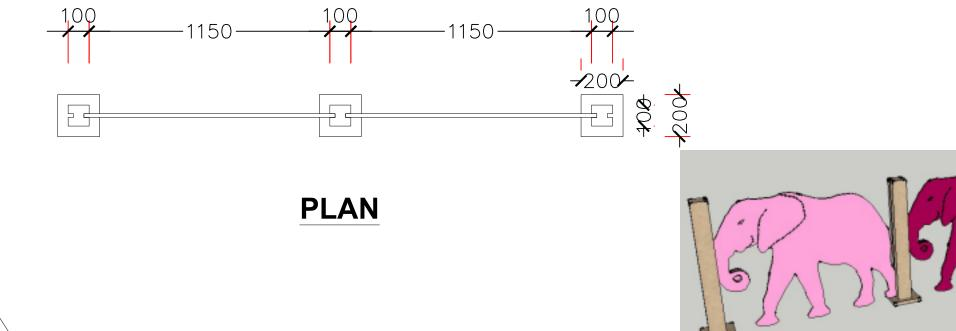
SEPERATORS



Skyrocket red

Dulux 30YR 20/ 595

29/ 421

Rose bouquet

Dulux 50RR 51/ 109

Rose orchard

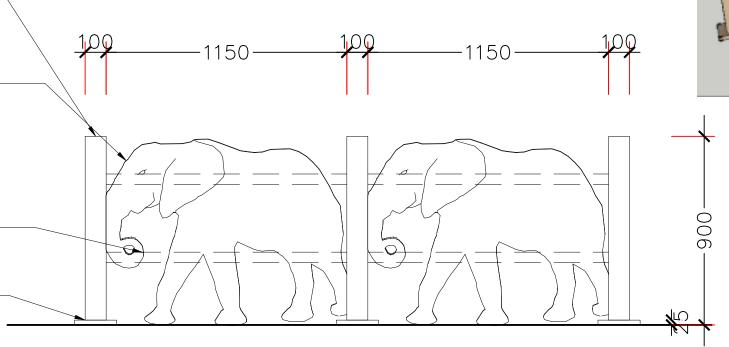
Dulux 50RR 29/ 198

Pinewood horizontal supporters. pinewood to be stained in colours

100X100MM Pinewood fixed to a 200x200mm pinewood base.all

pinewood to be well seasoned & boron treated. The boron using lat holdings colur stained treatment and seasoning to

4MM THK Powder coated metal with the top edge half circle rounded



ELEVATION

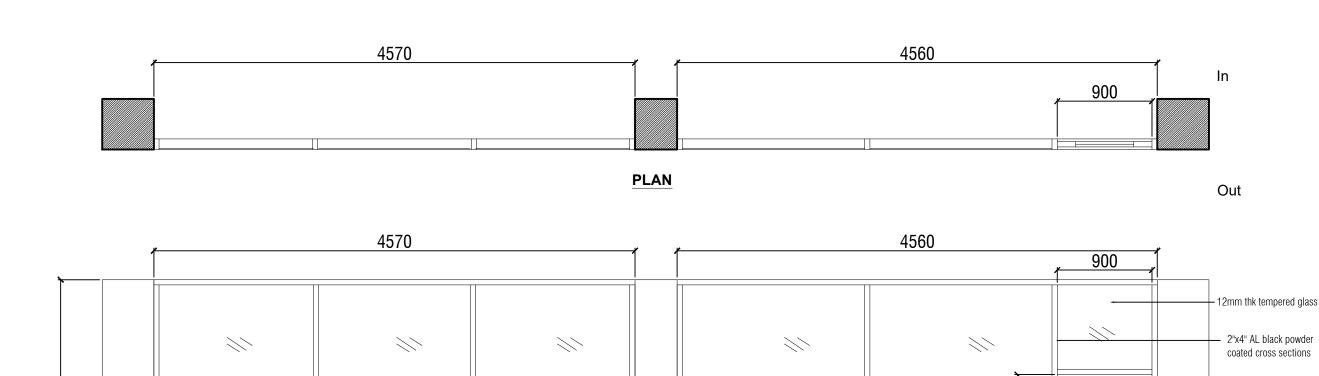
PROJECT: Proposed Creche for IWMI	SCALE:	DATE:	-	PAPER SIZE: A3	
DRAWING TITLE : Architectural Drawing - Separators	DRAWING NO : IWMI/ARC/008		DRAWN BY : SHA		
CLIENT : International Water Management Institute	DESIGNED BY : S	SHA	CHEC	CKED BY: SHA	
NOTE: Converget designs above are retained by Charan Hanny Associates, and sufficiently is required for any reproduction. All dimensions reject to about a 0					

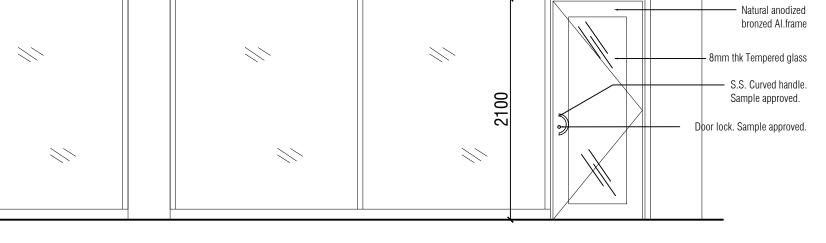
NOTE: Copyright designs shown are retained by Sheran Henry Associates and authority is required for any reproduction. All dimensions must be checked & co-related with the structural drawings and any ambiguity shall be immediately brought to the notice of the architects before commencement of work.



SHERAN HENRY ASSOCIATES

CURTAIN WALL PARTITION





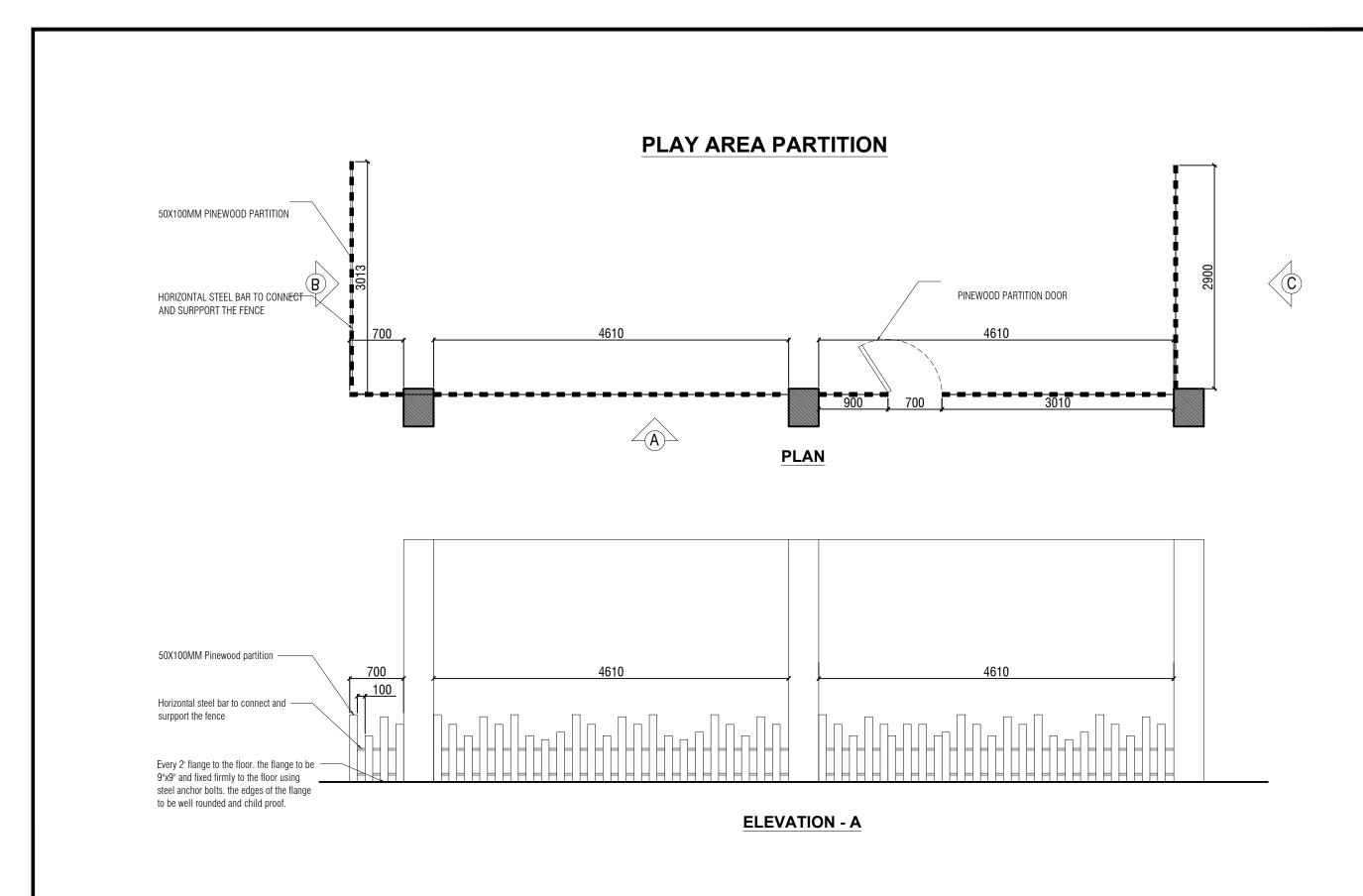
ELEVATION

PROJECT : Proposed Creche for IWMI	SCALE:	DATE :		PAPER SIZE: A3	
DRAWING TITLE : Architectural Drawing - Curtain wall partition	DRAWING NO : IWMI/ARC/009		DRAWN BY : SHA		
CLIENT : International Water Management Institute	DESIGNED BY :	SHA	CHEC	CKED BY: SHA	│

NOTE: Copyright designs shown are retained by Sheran Henry Associates and authority is required for any reproduction. All dimensions must be checked & co-related with the structural drawings and any ambiguity shall be immediately brought to the notice of the architects before commencement of work.

3000

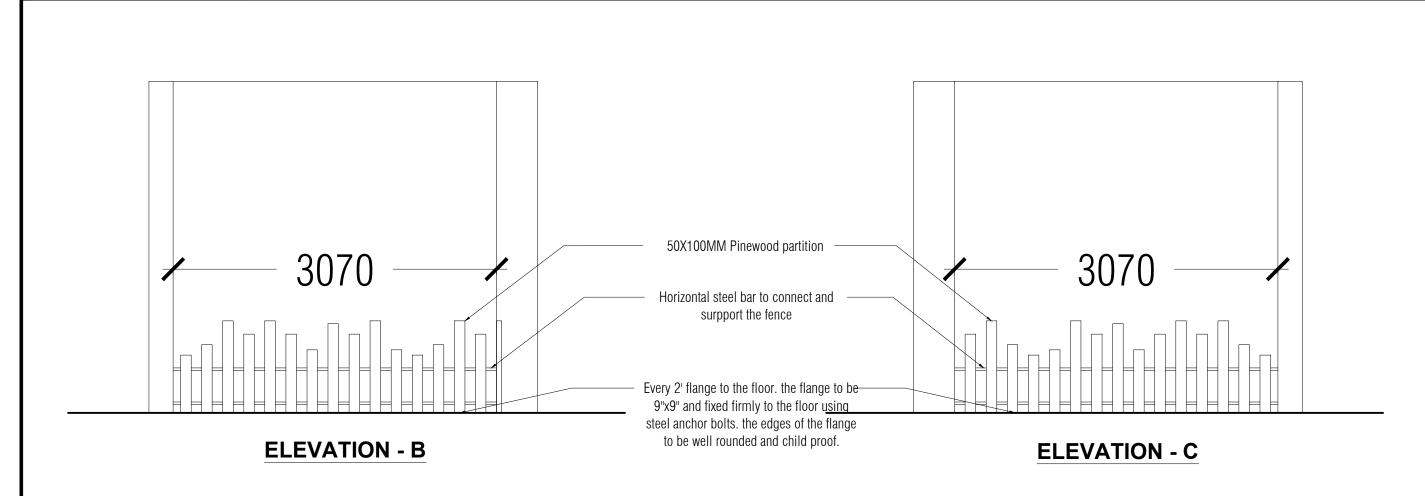
SHERAN HENRY ASSOCIATES

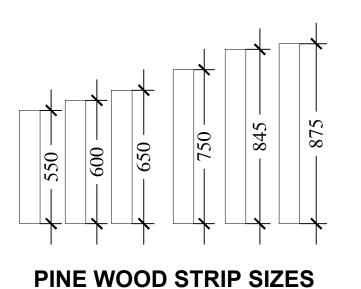


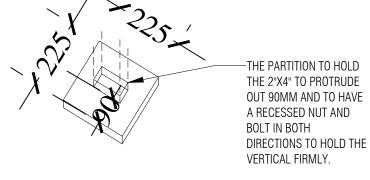
√√ ₂					
PROJECT: Proposed Creche for IWMI	SCALE:	DATE :	PAPER SIZE : A		
DRAWING TITLE : Architectural Drawing - Play Area Partition	DRAWING NO : IWMI/ARC/010		DRAWN BY : SHA		
CLIENT : International Water Management Institute	DESIGNED BY: SHA		CHECKED BY: SHA		
<u> </u>	BESIGNED B1 :	9117.	01120	31(28 81 : 61)/(_

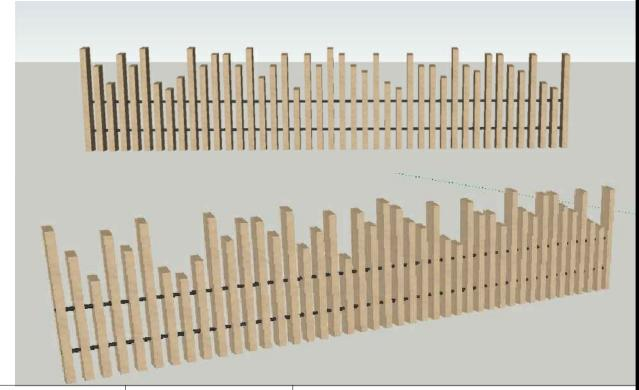
NOTE: Copyright designs shown are retained by Sheran Henry Associates and authority is required for any reproduction. All dimensions must be checked & co-related with the structural drawings and any ambiguity shall be immediately brought to the notice of the architects before commencement of work.

SHERAN HENRY ASSOCIATES





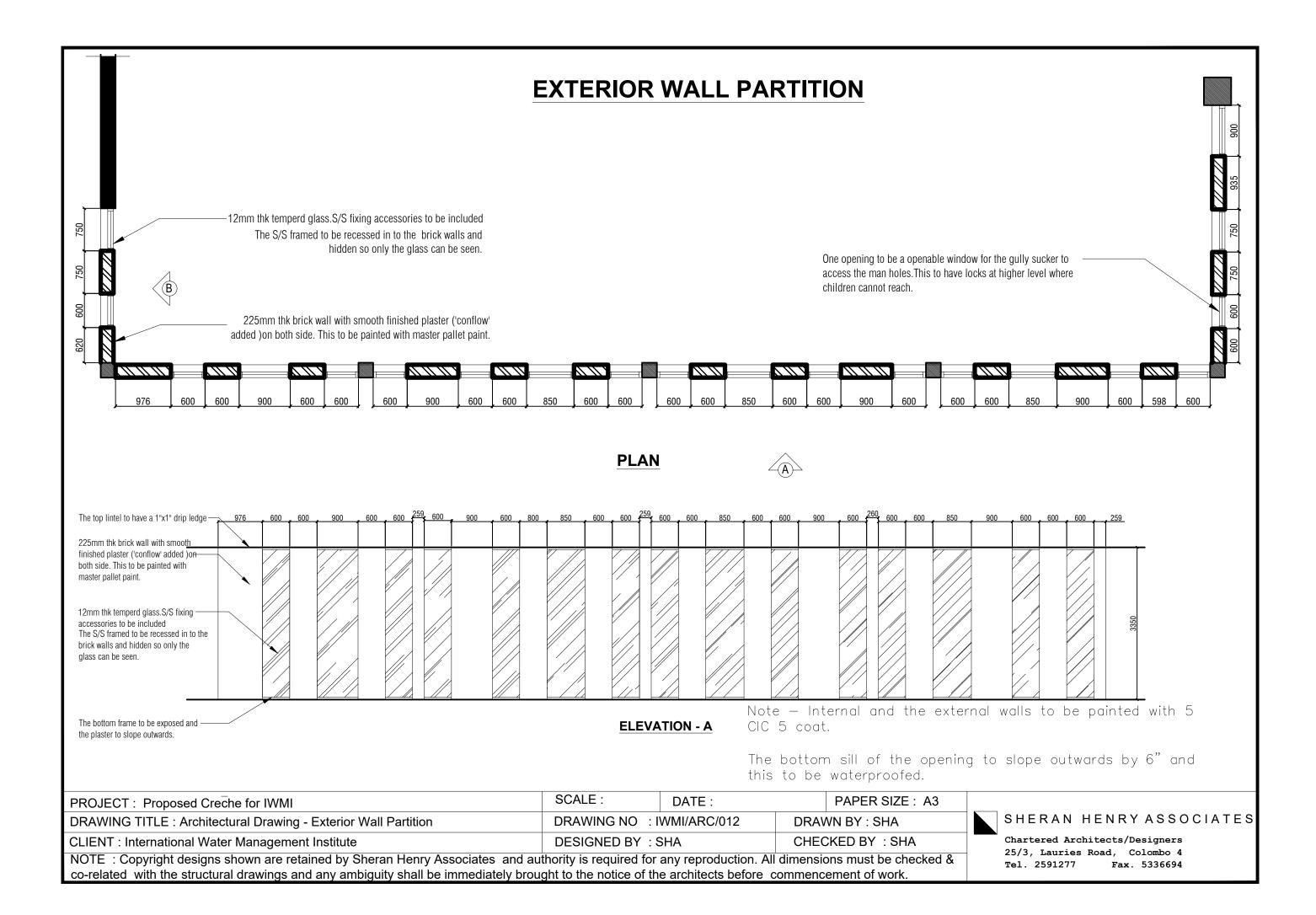


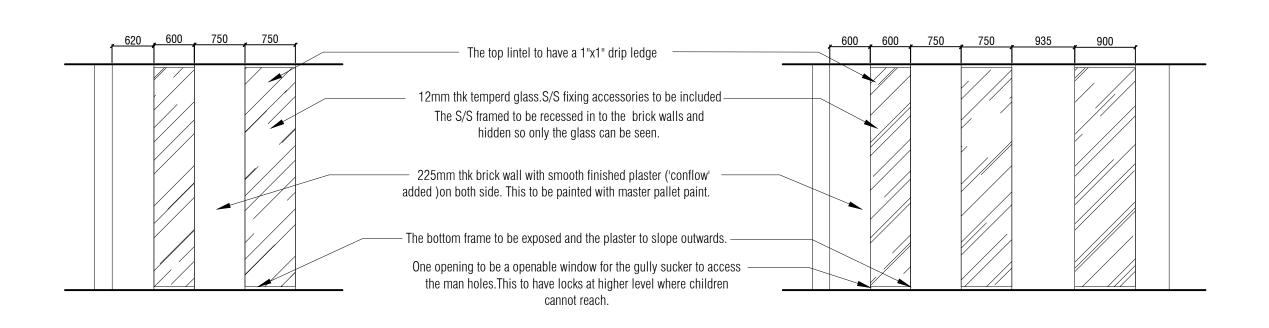



PROJECT: Proposed Creche for IWMI	SCALE:	DATE :		PAPER SIZE: A3	
DRAWING TITLE : Architectural Drawing - Play Area Partition	DRAWING NO : IWMI/ARC/011		DRAV	DRAWN BY : SHA	
CLIENT : International Water Management Institute	DESIGNED BY: SHA		CHEC	CHECKED BY : SHA	

NOTE: Copyright designs shown are retained by Sheran Henry Associates and authority is required for any reproduction. All dimensions must be checked & co-related with the structural drawings and any ambiguity shall be immediately brought to the notice of the architects before commencement of work.

SHERAN HENRY ASSOCIATES







Note — Internal and the external walls to be painted with $5\,$ CIC $5\,$ coat.

ELEVATION - C

The bottom sill of the opening to slope outwards by 6" and this to be waterproofed.

PROJECT: Proposed Creche for IWMI	SCALE :	DATE:		PAPER SIZE: A3	
DRAWING TITLE : Architectural Drawing - Exterior Wall Partition	DRAWING NO : IWMI/ARC/013		DRAWN BY : SHA		
CLIENT : International Water Management Institute	DESIGNED BY :	SHA	CHEC	CKED BY: SHA	
NOTE: Copyright designs shown are retained by Sheran Henry Associates and authority is required for any reproduction. All dimensions must be checked &					

SHERAN HENRY ASSOCIATES

Chartered Architects/Designers 25/3, Lauries Road, Colombo 4 Tel. 2591277 Fax. 5336694

NOTE: Copyright designs shown are retained by Sheran Henry Associates and authority is required for any reproduction. All dimensions must be checked co-related with the structural drawings and any ambiguity shall be immediately brought to the notice of the architects before commencement of work.

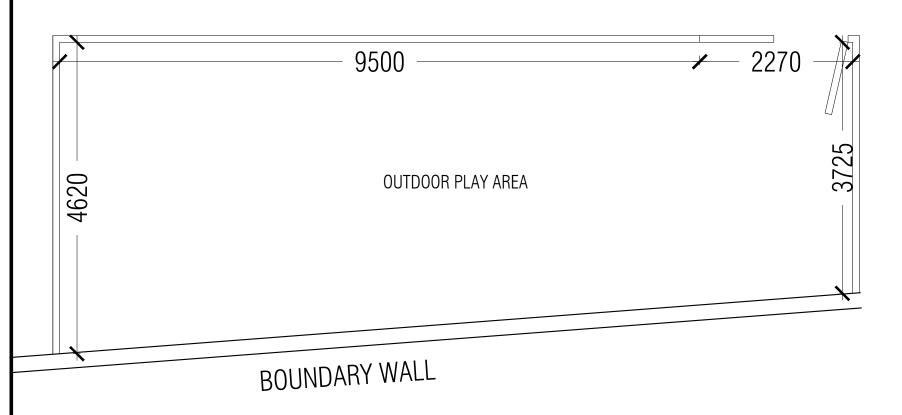
ELEVATION - B


OUTDOOR PLAY AREA FENCE

–75 MM THK Timber decking material made out of rubber pulp from jat holdings ,

75 MM THK Timber decking material made out of rubber pulp from jat holdings , fixed to a GI box section hot dip galvanized frame work which fitted to the ground.

The vertical supports to the ground to be 2' deep and embedded in a 12"x12" block of concrete.





Note - Please make sure that no sharp edges that can injure small children. This must be childproof.

All nuts and bolts to be sample approved, S.S and recessed.

Note - Please make sure that no sharp edges that can injure small children. This must be childproof.

PROJECT: Proposed Creche for IWMI	SCALE :	DATE :		PAPER SIZE: A3	
DRAWING TITLE : Architectural Drawing - Outdoor Play Area Fence	DRAWING NO : IWMI/ARC/014		DRAWN BY : SHA		
CLIENT : International Water Management Institute	DESIGNED BY: SHA		CHECKED BY: SHA		
NOTE: Converget designs shown are retained by Sheran Henry Associates, and au	thority is required for	any reproduction All	dimensi	one must be checked &	\dashv

NOTE: Copyright designs shown are retained by Sheran Henry Associates and authority is required for any reproduction. All dimensions must be checked & co-related with the structural drawings and any ambiguity shall be immediately brought to the notice of the architects before commencement of work.

